# PRELIMINARY STUDIES OF GROOMING BEHAVIOR OF DOMESTIC AMERICAN GUINEA PIG (CAVIAPORCELLUS)

# Nisansala Sri Poornima<sup>1</sup> and Riyas Ahamed<sup>2</sup>

Department of Zoology, Eastern University Sri Lanka, Chenkallady Sri Lanka.

Department of Biological Sciences, South Eastern University of Sri Lanka,
Sammanthurai, Sri Lanka.

riyasahame @yahoo.co.uk

**ABSTRACT:** The present study was carried out to elucidate the grooming behavior under clean and dust environmental condition in domestic American guinea pig (Caviaporcellus). The domestic guinea pig was allowed to provide all necessary food items and water prior to the initiation of experiment in order to minimize physiological stress and the present study was carried out in residential place at Homagama during the period ofDecember 2015 to January 2016. The guinea pig was placed for 1 hour in the clean environment and allowed another 1 hour in dust environment. Wood shavings were applied to the cage in order to make cage as dust environment. Then number of grooming and time taken for each grooming in seconds in each environment were recorded. As this manner recordings were taken for 10 days. Data were analyzed statistically using Microsoft Excel 2013 for Chi-Square test. Results revealed that the Grooming behaviour of Guinea pig was significantly high in dust environment in comparing with the clean environment ( $\chi^2$  test; p<0.001).

keywords: Grooming behavior, American Guinea pig, dust environment

### INTRODUCTION

The guinea pig is oldest domestic rodent occupy in South America (Mares and Ojeda 1982; Redford and Eisenberg 1992). It wasdomesticated about 3000-(Hu"ckinghaus 1961; Ku<sup>-</sup>nzl and yearsago StahnkeandHendrichs 1988; Weir 1974). It had been commonly used as laboratory animals inbiological and biomedical research for a long time (Avery 1925; Kaiser et al. 2003; Sachser 1986, 1998; Young 1937, 1969). Guinea pigs are popular pets worldwide for many decades (MHller-Haye, 1981). They are most active at dawn and dusk mean crepuscular, feeding on grasses, seeds, fruits and roots (Terril, 1998). Surprisingly, until today it was reported a few on behavior of the cavy. They are highly good group of animals for investigating socials evolution because most basic typesof mammalian social and mating systems occur in this group (Stahnke and Hendrichs 1988), and the socialorganization of different species seems to be very responsive to ecological conditions (Ebensperger and Cofre2001; Lacher1981).

Grooming behavior increases the chance of survival in a guinea pig. Guinea pigs are usually self-groomers (Vanderlip, 2003) though involving in social grooming. They clean their body by licking fur. Grooming is highly ubiquitous in Guinea pigs, and can serve various function. The most important is maintain health by removing detritus and disease causing parasites (spruijt, 1992); attract mates, avoidance of predation via removal of odors, thermoregulation and chemo communication (moon fanelli, 1999); tactile communication (Walker, 1998); and temperature regulator, a sense organ, a protective device and a moisture balance; and showing companionship and ranking order among the

animals (Wagner, 1995). Main objective of this study was to elucidate the grooming behavior under clean and dust environmental condition in domestic American guinea pig.

#### **METHODOLOGY**

The present study was carried out in Homagama (6.8433° N, 80.0032° E) during the period of December of 2015 and January 2016. Guinea pig was acclimatized for 2 hours prior to experiment. Male American domestic Guinea pig of weight 700grams and four months old was chosen as experimental organism. The Guinea pig was allowed to provide all necessary food and water prior to initiation of an experiment in order to minimize physiological stress.

The Guinea pig cage dimension of (130cm×75cm×45cm) was cleaned properly without any dust in order to provide clean environment and the guinea pig was allowed for 1 hour in that clean environment and the number of grooming and time taken for each grooming in seconds was recorded. Then wood shavings were applied to the cage in order to make cage as dust environment and guinea pig was allowed another 1 hour in dust environment and the number of grooming and time taken for each grooming in seconds were counted using Xperia S\_e290 digital stop watch. As this manner recordings were taken for 10 days.Behavioural patterns of Guinea pigs were recorded using Apple I phone 5c, 8.0 mega pixel camera. The statistical analysis was done using Microsoft Excel 2013 for Chi-Square test.



Figure 1. Experimental cage

# Steps in the typical grooming activity:

Ethogram of grooming behaviour f guinea pig contains following steps

Licking its front feet

Wiping its face

Sitting on its haunches

Wiping its nose

Bring both front feet over the head from behind the ears all the way to the tip of its nose

The body is cleaned with teeth and tongue back and forth

Shake all over as it to remove loose hairs and fur that's still on its body

# **DISCUSSIONS ANDRESULTS**

Table 1 and Table 2 describe total number of grooming and time taken for each grooming in clean and dust environment respectively.

Table 1. Number of grooming in clean environment

Number of trials	Time	spending se	g for eac econds(	Number of grooming in each trial	Total time		
1	18.9	19.7	18.9			3	57.5
2	15.1	19.6	20.1	18.6	18.9	5	92.3
3	15.5	17.8	16.3	13.3		4	62.9
4	20.1	18.9	19.6	17.5		4	76.1
5	18.6	19.7	20.3	15.6	13.3	5	87.5
6	19.6	17.8	20.2	15.4		4	73
7	16.4	15.6	20.1	18.2		4	70.3
8	17.8	20.2	18.9	15.6		4	72.5
9	19.7	18.9	15.1	17.8	20.1	5	91.6
10	20.1	17.8	18.3	15.6		4	71.8

Table 2. Number of grooming in dust environment

Number of trials	Т	ime sp	ending se	Number of grooming in each trial	Total time				
1	23.2	20.1	20.5	19.8				6	83.6
2	19.4	20.3	20.1	21.8	19.6	20.5	19.8	7	141.5
3	20.1	18.3	19.6	20.8	21.6	20.3	21.1	7	141.8
4	18.9	19.7	18.9	15.1	20.1	13.2	15.6	7	121.5
5	19	20.7	18.8	13.1	21.2			5	92.8
6	17.6	20.7	22.1	23.4	19.8	20.1	20.3	7	144
7	14.5	17.8	19.6	15.3	18.9	15.7		6	101.8
8	20.3	19.4	21.5	18.6	15.2	17.3	18.4	7	130.7

9	15.1	18.6	19.2	16.8	20.8	21.3	18.3	7	130.1
10	19.6	21.2	18.6	17.5	18.8			5	95.7

Fig. 2 and Fig. 3 graphically expressed total time taken for grooming in clean and dust environment respectively.

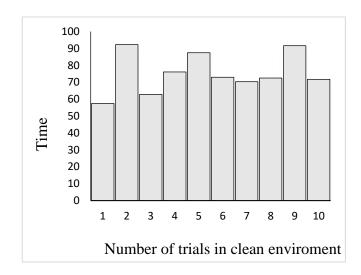


Figure 2. Total time taken for each trial in clean environment

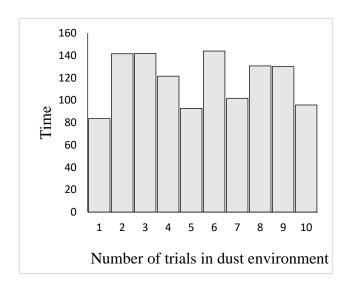


Figure 3. Total time taken for each trial in dust environment




Figure 4. Licking front feet

Figure 5. Wiping face





Figure 6. Sitting on hauncheFigure 7. Wiping nose





Figure 8. Bringing front feet over the Figure 9. Bringing front feetbehind Head from the earsthe ears to the tip of the nose





Figure 10The body is cleaned with tongueand teeth

Figure 11. Shaking body to remove loose fur

Figure 4 – 11. Ethograme of grooming behaviour of American domestic Guinea pig

The Grooming behaviour of Guinea pig (Caviaporcellus) was significantly highly in dust environment in comparing with the clean environment ( $\chi^2$  test; p<0.001). It showed that grooming behaviour of guinea pig vary within the clean and dust environment. The self-grooming behaviour of guinea pig occurs more time in dust environment than in the clean environment. It had been reported the same (Carleton, 1924). Grooming can have psychological benefits remove dust particles detritus and parasites from its fur. Caring of the body surface is important because it function as a temperature regulator, a sense organ, a protective device and a moisture balance. In this experiment above mentioned facts further confirmed there is increased in number of grooming in the dust environment.

Grooming is considered as socio positive behavior (Rood 1972) and is an art of cleaningSeveral studies confirmed it in various animals (for example; Langurs; (Ahamed and Dharmaretnam, 2003); Asian Elephant; (Ahamed, 2015 and Samarasinghe and Ahamed, 2016). The Guinea pigs are able to groom themselves with the use of their front teeth, tongue and back claws. It is controlled by the entire neocortex, or the cerebellum (Berridge and Whishaw, 1992). They are showing different types of grooming including self-grooming in order to keep their body free of dust and to increase the chance of survive. The Cambridge Cavy trust state that more dust can contrast guinea pig breathing problems, skin problems particularly fungal infections and itchy, small grains can get stuck in their fur and cause irritating, dust remove the oils from the skin cause dry skin, eye problems, ulcerated feet and also can lead to the premature death. With the exception specific short term experimental protocols, guinea pigs should always be kept on solid floor without dust free bedding (National research council, 1996).

Self-grooming is a complex innate behaviour with an evolutionary conserved sequence pattern and is one of the most frequently performed behavioural activity in guinea pigs (Berridge, 1990). Grooming behaviour is an example of fixed action pattern. These are highly stereotyped and extremely similar between individuals. They may be elicited by outside stimulation but continue even after the stimuli is removed. They may even start spontaneously without external stimuli (Gardner, 1988). Grooming syntax emerges in ontogeny simultaneous with striatal maturation (Colonnese, 1996).

Some are using wood shavings as bedding for guinea pigs. But there is much research now on the risk of using wood shavings with any rodent species, because wood shavings contain lot of dust. Dusty wood shavings was used in this experiment in order to create dust environment as many researchers use wood shavings for their researches. In this experiment it was noted that Guinea pig highly sneeze in the dust environment and, during the grooming activity in dust environment it took more time to wipe its nose. It had been reported that some even say that a milky substance is secreted from their eyes and rubbed into the hair during the grooming process (Richardson, 2000). Apart from the all reason mentioned, diseases and ectoparasites such as lice can cause the grooming. Ectoparasites are controlled by grooming.

#### 5.CONCLUSION

It could be said that clean and dust free environment is essential to provide the social environment to guarantee their behavioral health, safeguard their physiological and psychological well-being to Guinea pig.

#### REFERENCES

- Ahamed, R. (2015). Activity Time Budget of the Asian Elephant (ElephasmaximusLinn.) in the Wild. Trends in Biosciences. **8** (12), 3024-3028.
- Ahamed, R. &Dharmaretnam, M. (2003). Ranging pattern, feeding and time budget of langurs(Semnopithicus entellus) in a recently established home range at Eastern University campus, Batticaloa, SriLanka. Journal of Science. **3** (1), 1-10
  - Avery, G. T. (1925). Notes on reproduction in guinea pigs. Journal of Comparative Psychology.**5**,373–396.
- Berridge, K.C. (1990). Comparative fine structure of action: rules of form and sequence in the grooming patterns of six rodent species. Behavior. **113**,21-56.
- Berridge, K.C.&Whishaw, I.Q. (1992). Cortex, striatum, and cerebellum: Control of serial order in a grooming sequence. Exp Brain Res.**90**,275-290.
- Carleton, H.M. (1924). The journal of the hygiene. Volume 22. Published by Cambridge University press. pp 438-472.
- Colonnes, M.T., Stallman, E.L. &Berridge, K.C. (1996). Ontogeny of action syntax in altricial and precocial rodents: grooming sequences of rat and guinea pig pups. Behaviou.,**113**,1165-1195.
  - Ebensperger, L. A. & H. Cofre. 2001. On the evolution of groupliving in the New World cursorialhystricognath rodents. Behavioral Ecology. **12**,227–236.
- Fenske, M. (1992). Body weight and water intake of guinea pigs: influence of single caging and an unfamiliar new room. Journal of experimental animal science **35**,71-79.
- Gardner, R. (1988). Psychiatric syndromes as infrastructure for intraspecific communications. Chance MRA, editor. Social fabrics of the mind. London: Lawrence Elbaum Associates. Volume 301. Cambridge university press. pp 76-80.
- Guerrini, Anita. (2003). Experimenting with Humans and Animals. Volume 37. John Hopkins university press. pp 42.
  - Hu Ckinghaus, F. (1961). ZurNomenklatur und Abstammung des Hausmeerschweinchens. Zeitschriftfu rSa ugetierkunde. **26**,108–111.
- Kaiser, S., Heemann, K., Straub, R.H. and Sachser, N.(2003). The social environment affects behaviour and androgens, but not cortisol in pregnant female guinea pigs.

  Psychoneuroendocrinology. 28,67–83.
- KuNzl, C.&Sachser, N. 1999. The behavioral endocrinology of domestication: a comparison between the domestic guinea pig (Caviaaperea f. porcellus) and its wild ancestor, the cavy (Caviaaperea). Hormones and Behavior, 35,28–37.
- Lacher, T. E. (1981). The comparative social behavior of Kerodonrupestris and Galeaspixii and the evolution of behavior in the Caviidae. Carnegie Museum of Natural History, Pittsburgh,
- M.ller-Haye, B. (1981). Guinea-pig or cuy. In: Clutton- Brock, J. (ed.) Domesticated animals from early times, pp 252-257. University of Texas Press, Austin; British Museum (Natural History), London.
- Mares, M. A., &Ojeda, R.A.(1982). Patterns of diversity and adaptation in South American hystricognath rodents. Pp. 393–432 in Mammalian biology in South America (M. A. Mares and H. H. Genoways, eds.). Pymatuning Laboratory of Ecology, Special Publications No. 6, Pittsburgh, Pennsylvania.
- Moon Fanelli A.A. & Dodman, N.H.(1999), RLOS Trichotillomania. Alington: Veterinary models of compulsive self-grooming. American Psychiatric publishing. **14**, 63-92.

- Morales, E. (1995). The Guinea pig: Healing, Food, and Ritual in the Andes. Volume 17. University of Arizona press. pp 3.
- National research council (1996). Guide for the care and use of Laboratory Animals.7<sup>th</sup> edition, national Academy press, Washington Dc.Pennsylvania,**17**,1–71.
- Redford, K. H.& Eisenberg J. F. (1992). Mammals of the neotropics—the southern cone: Chile, Argentina, Uruguay, Paraguay. 2nd ed. University of Chicago Press, Chicago, Illinois.
- Richardson, (2000). V.C.G. Disease of Domestic Guinea pigs: 2<sup>nd</sup> edition: Blackwell. pp 132-133 Rood, J. P. 1969. Observations on the ecology and behavior of Microcavia, Galea and Cavia. ActaZoologicaLilloana.**24**:111–115.\
- Sachser, N. & Lick, C. (1991). Social experience and, behaviour and stress in guinea pigs. Physiology and behavior.**50**,83-90.
- Samarasinghe, W.M.P. &Ahamed, R. (2016).A Preliminary study on Activity Budgets of Asian Elephant (ElephasmaximusLinn.) at Elephant Orphanage. Bull. ofEnvi, Pharm and Life Sci. **5**(7), 47-50.
- Spruijt, B.M., Van, Hooff, J.A. &Gispen, W.H. (1992). Ethology and neurobiology of grooming behavior. Behaviour, **72**(3),825-852.
  - Stahnke, A., & H. Hendrichs. (1988). MeerschweinchenverwandteNagetiere. Pp. 314–357 in Grzimeksenzyklopa die der sa ugetiere (B. Grzimek, ed.). Kindler Verlag, Mu nchen, Germany.
- Terril, L, A. & Clemons, D, J. (1998). The laboratory Guinea pig. Volume 62. CRC press. pp 6. Vanderlip, S. (2003). The Guinea pig Hand book. Publisher: Barron's educational series. p79, p13.
- Wagner, J.E. & Manning, P, J. (1976). The Biology of the Guinea Pig. Volume 4. Academic Press, New York. pp 21-30.
  - Walker, S.F. (1998). Animal communication. Mey JL, editor. Concise encyclopedia of pragmatics. Amsterdam: Elsevier, p26-55.
- Weir, B. J. (1974). Notes on the origin of the domestic guinea-pig. Symposia of the Zoological Society of London 34, 437–446.
- Young, W. C. (1937). The vaginal smear picture, sexual receptivity and the time of ovulation in the guinea pig. Anatomical Record, **67**, 305–325.
  - Young, W. C. (1969). Psychobiology of sexual behavior in the guinea pig. Advances in the Study of Behavior.**2**,1–110.