# DO WORKERS' REMITTANCES PROMOTE HUMAN CAPITAL FORMATION IN SRI LANKA?

# A.L. Mohamed Aslam<sup>1</sup>, S. Sivarajasingham<sup>2</sup>

<sup>1</sup>Postgraduate Institute of Humanities and Social Sciences <sup>2</sup>Dept. of Economics & Statistics, University of Peradeniya <sup>1</sup>mohamedaslamalm@gmail.com, <sup>2</sup> ssivarajasingham@gmail.com

# **ABSTRACT**

This study explores the effect of workers' remittances on human capital formation in Sri Lanka by using the annual time series data over the period of 1975-2017. To our knowledge, there are no significant studies on this issue in Sri Lanka. This study, therefore, tries to fill this gap. The following variables: education expenditure, health expenditure, gross domestic product and workers' remittances are used as independent variables of this study. The data for those variables were collected from the World Bank database and the data for the variable of human development index (HDI) were gathered from various issues of human development reports of the World Bank. The human development index is used as a proxy variable for human capital formation in Sri Lanka. The standard unit root tests (Augmented Dickey-Fuller and Philips Perron) indicate that the HDI is non – stationarity, I(1) and other variables are stationarity at level, I(0). The Autoregressive Distributed Lag (ARDL) bounds test shows that there is a long-run equilibrium relationship between workers' remittances and human capital formation in Sri Lanka. The result from the error correction model also indicates that 37% of disequilibrium error is corrected each year and the response variable of human capital formation moves towards the long-run equilibrium time path. In addition, findings from Pairwise Granger's causality and VAR Granger Causality tests indicate that the workers' remittances Granger cause human capital formation. Furthermore, the findings of long-run causality from error correction term confirm that there is a long-run causality between workers' remittances and human capital formation in Sri Lanka. Our results imply that workers' remittances have a significant role in human capital formation in Sri Lanka. Further, the workers' remittances Granger causes human capital formation, in short term and in long term, hence the higher human capital formation can stimulate skilled workers to migrate and get more workers' remittances so that the economy can benefit sustainable economic growth and economic development in Sri Lanka.

Keywords: ARDL bounds test, workers' remittances, human capital formation, Sri Lanka

#### Introduction

Workers' remittances in developing countries are getting more attention among policymakers, economists and development experts. In those countries, their inflow is increasing continuously, and are more stable (World Bank, 2017). International labour migration, and accompanying workers' remittance flows have internationally become a key development driver (UNDP, 2009). They are the second-largest source of foreign exchange next to foreign direct investment (Azizi, 2017). Since the latter part of the 1970s, the workers' remittances have become a kind of essential inflows of external finance to the developing countries (Gupta, Pattillo, & Wagh, 2009; Batu, 2015). Lucas & Strak (1985) note that workers' remittances enter into an economy through formal and informal channels. A big amount of workers' remittances are sent into the economy through the informal channel and this type of workers' remittances are important for economic development. Therefore, the actual amount of workers' remittances come through the informal channel might even be more than the formal channel. More than half of the total workers' remittances are moving globally through informal channels (World Bank, 2015). Therefore, it is reported by a number of literature that the workers' remittances affect the economic development of a country through financial development, economic growth, human capital formation, consumption expenditure and gross domestic saving (Beine, Docquier, & Rapoport, 2008; Özden & Schiff, 2007). However, the relationship between workers' remittances and human capital formation in Sri Lanka has not been studied in-depth.

Human capital formation is an important concept around the world after getting attention on globalization (Denison, 1962). Well educated people are considered as the most critical asset to a knowledge economy whereas

the knowledge economists believe that the most talented and informative people can have more opportunities to preside over the entire economy (Becker, 2007). Therefore, physical or financial capital of an economy cannot be a noticeable source of competitive advantage in the long - run to an emerging economy, while people know their abilities, experiences, competencies, and skills, as well as, access to human capital, can be powerful drivers to build the economy more competitive. (Garcia-Fuentes & Kennedy, 2009; Ziesemer, 2009). Unfortunately, the developing countries did not have enough investment in human capital formation due to the lack of resources. In this circumstance, the workers' remittances can help to increase the investment in human capital formation through education and health expenditures (Yang, 2006). According to Becker (2007), investment in training, education, and medical care may promote human capital formation but not financial or physical capital. The society education, training, medical care, etc. are the different ways for generating human capital formation (Husz, 1998; Kohil, 2013). In which, education is more considered as the most significant mechanism for human capital formation (Becker, 2007). Human capital formation and education are therefore interrelated factors for getting sustainable economic development in a country (Hassan, Mehmood, & Hassan, 2013).

Sri Lanka is a small open economy and follows labour migration regime since the latter part of the 1970s. Workers' remittances in Sri Lanka are the largest component of inflows of foreign exchange compared to foreign direct investment (FDI) and other external financial sources. Further, they contribute a big portion in reducing the country's balance of payment deficit. In contrast, migrant households in Sri Lanka determine their essential needs based on the volume of their receiving workers' remittances from migrant labour. Literature focusing on the impact of workers' remittances has concluded that the consumption, saving, and human capital formation are the basic needs of migrants' households. In 1975, 8.3% of education expenditure in Sri Lanka was substituted by workers' remittances which extended as 288% in 2017. These figures, therefore, seem that the workers' remittances are providing a large proportion in education expenditure in Sri Lanka. As stated earlier, education is an important factor to increase the human capital formation which upsurges the human development index of a country. The human development index consists of life expectancy, education and per-capita income as indicators. Thus, it is identified that education expenditure is an essential factor to upgrade human capital formation. In Sri Lanka, there are no studies regarding the relationship between workers' remittances and human capital formation using time series data. As a result, this situation arises an issue regarding the relationship between workers' remittances and human capital formation in Sri Lanka. As of the above argument, this study attempts to answer the research question of whether the workers' remittances promote the human capital formation in Sri Lanka. To answer this research question, this study forms the following objective. The objective of this study is to investigate the relationship between workers' remittances and human capital formation in Sri Lanka.

Rest of the paper is organized as follows: Section 2 briefly describes the review of literature, section 3 explains the methodology, section 4 discuss the results and section 5 delivers the conclusion and recommendation.

# **Review of literature**

Empirically, there are a number of studies concerning the relationship between workers' remittances and human capital formation made in different countries using different econometric techniques. This section reviews past studies related to the relationship between workers' remittances and human capital formation in a single and cross country manner.

Most of the literature conducted the impact of workers' remittances on human capital formation in a single country environment by using the regression technique. Accordingly, Edwards and Ureta (2003) studied the relationship between workers' remittances and human capital development in El Salvador, based on household survey data in 1997. In this study, it was found that the workers' remittances accelerate human capital formation. Salas (2014) investigated the effect of workers' remittances on human capital formation in Peru. This study also concluded that the workers' remittances positively effect on human capital formation. While, Ponce, Olivé, & Onofa, (2008) analyzed the impact of workers' remittances on the outcome of human development in Ecuador using cross-sectional data collected from 55666 households in 2006. This study also concluded that the workers' remittances positively effect on the human capital outcome. Moreover, Acharya & Gonzalez (2014) found that the workers' remittances positively stimulate human capital formation in Nepal. This study also used cross-sectional data collected from 992 households in 2013. Another study was conducted by Bansak & Chezum (2009) in Nepal

using the cross section data collected from 4629 school students and found that the workers' remittances stimulate with the education. Bredl, (2011) examined how workers' remittances effect on the education outcome in Haiti using cross-sectional data, collected from the 270 samples for the period of 2000Q1 to 2003Q4. This study found that workers' remittances play an important role in poor households in alleviating budget constraints and encouraging children's education. Meanwhile, Koska, Saygin, Çağatay, & Artal-Tur (2013) studied the relationship between workers' remittances and human capital formation in Egypt using primary data collected from 4816 households in various years. They found that the workers' remittances positively promote children education. Kroeger & Anderson, (2014) in Kyrgyzstan found the workers' remittances positively effect on the children education. This finding was confirmed by cross-sectional data, collected from 9468 samples during the period of 2005–2009. Meanwhile, in Sri Lanka, De & Ratha (2012) examined the relationship between workers' remittances and human capital formation based on the cross-sectional data collected from 7500 households during the period 1999 to 2000. This study also concluded that the workers' remittances positively effect on human capital formation. On the other hand, Hanson & Woodruff (2003) in Mexico and Parinduri & Thangavelu, (2011) in Indonesia found that the workers' remittances negatively influence on human capital formation.

In cross - country approach, Azam and Raza (2016) investigated the impact of workers' remittances on human capital formation in 17 different developing countries over the period of 1996 to 2013. In this study, the cointegration and OLS fixed - effect regression techniques were employed and this study concluded that the workers' remittances positively effect on human capital formation in such countries. Acosta, Fajnzylber, and Lopez (2007) explored that the workers' remittances have a positive relationship with the education and health expenditures in 11 Latin American countries using the household survey data. This study was conducted based on OLS regression technique. While Adenutsi (2009) found the workers' remittances have a positive relationship with human capital formation over the period of 1987 to 2007 in 18 Sub-Saharan African countries. In this study, the fixed effect regression technique was employed to examine the relationship. Ngoma and Ismail (2013) studied the impact of migrant remittances on human capital formation in 89 developing countries over the period 1970 to 2010. This study used the generalized method of moments (GMM) and found that the workers' remittances have an important factor for human capital formation in sample countries. Instead, Akanbi, (2017) examined the impact of workers' remittances on economic growth and human capital formation in selected 19 Sub-Saharan African (SSA) countries from 1990 to 2013. This study used the two-stage least squares estimation technique and found the workers'remittances negatively effect on human capital formation in such countries. Huay and Bani, (2018) studied the relationship between workers' remittances and the human capital formation in 51 developing countries using the Generalized Moment Method (GMM). This study found the workers' remittances have a negative relationship with human capital formation.

Based on the review of the literature, the findings of the relationship between workers'remittances and human capital formation got mixed results. Most of them declared that the workers'remittances have a positive relationship with human capital formation. Few of them stated the workers'remittances had a negative relationship on the human capital formation. Therefore, there is no common conclusion in the relationship between workers' remittances and human capital formation

In the case of Sri Lanka, De and Ratha (2012) studied the relationship between workers' remittances and human capital formation using cross-sectional data. It was the first study in Sri Lanka using the cross-sectional data series, regarding the relationship between workers' remittances and human capital formation. However, none of the researchers in Sri Lanka focussed on the relationship between workers' remittances and human capital formation based on time series or using macro data. Furthermore, the volume of workers' remittances to Sri Lanka sending from the migrant labourers shows increasing trend since the latter part of the 1970s. At the same time, the absolute owners of workers' remittances are migrant households, they have portioned a part of the workers' remittances to their children education and health expenditures. There are no time series studies on the relationship between workers' remittances and human capital formation in Sri Lanka, this study attempts to fill this gap.

# Methodology

This section presents the empirical model, variables description, Data, and analytical methods.

## The empirical model

Human capital theory is closely associated with the study of human resource development (HRD). As a kind of capital, this theory tries to explain the gain of education, health, and training as a form of investment in human resource (Aliaga, 2001). It was found that increasing investment in human capital formation uplifts the skill of human which gains the macroeconomic factors positively. The human Capital theory is a measure of the skills, education, capacity, and attributes of labour which influence productive capacity and earning the potential of people. The empirical model of this study was formulated based on the human capital model developed by Becker (1962) and Schultz (1962), who considered education as an investment in human capital motivated by the expected rates of returns. Therefore, the mathematical function of this study can be written as:

$$HDI_{t} = f(EDUGDP_{t}, HEXGDP_{t}, WRE_{t})$$
[3.1]

Where:  $HDI_t$  is the human capital index which is proxy variable for human capital formation,  $EDUGDP_t$  is the education expenditure GDP ratio,  $HEXGDP_t$  is the health expenditure GDP ratio, and  $WRE_t$  is the workers' remittances.

#### **Data and variables**

Variables used in this study were human development index (HDI), education expenditure GDP ratio (EDUGDP), Health expenditure GDP ratio (HEXGDP), and Workers' remittances (WRE). Data for the variables used in the study were the annual time series data for the period of 1975 to 2017. HDI and WRE data series were transformed into natural logarithms to reduce the Skewness of the distribution, to make data normality and linearity. All data except Human Development Index were collected from the World Bank database. Further, Human Development Index was collected from various human capital development reports of the World Bank.

## **Analytical method**

This section explains the methods that were used to analyze the data of the above variables. Unit root test, ARDL bounds test, Diagnostic tests, Ganger's causality test, and VAR Granger Causality were employed as the analytical method of this study.

## Unit root test

Since the time series data were used in this study, it was necessary to confirm whether the variables were stationary or not. In general, econometricians believe that non – stationary variables can cause a spurious problem. The Augmented Dickey-Fuller (ADF) test under Schwartz information criterion and Philips Perron (PP) test under Newey – West Bandwidth criterion were conducted to test the stationary of the series. Based on the ADF and PP test, if the series was stationarity at the level, it is denoted as I(0) series and if the series were stationary in first difference, it is denoted as I(1) series.

# Cointegration technique

To test the long – run relationship between variables, there are a number of conventional cointegration techniques suggested in most of the empirical studies. Such techniques require all series should be in the same order and have a large sample size (N>50). Alternatively, the Autoregressive Distributed Lag (ARDL) bounds testing approach introduced by Pesaran, Shin & Smith (2001) was employed in the study to find out the long run equilibrium relationships between variables for mixed order variables and small sample.

The ARDL bounds testing approach has some advantages compared to conventional cointegration techniques. The first, it allows mixed order variables for testing the long – run relationship but doesn't allow I(2) or higher order of variables. The second, this method applicable for small and finite samples. The third, the ARDL bounds technique has the ability to accommodate different time lags for different variables in the model, while other conventional techniques require all variables were to be kept in the same lag order. The fourth, this method takes care of omitted variables and serial correlation problem and address any endogeneity problem, since it provides

unbiased estimates in the long – run model. Finally, the ARDL model estimates both short- run and long – run dynamics simultaneously in a single reduced form of equation (Harris and Sollis, 2003).

Therefore, the ARDL model specification of this study can be written in the following equation.

$$\Delta LHDI_{t} = \beta_{0} + \sum_{i=1}^{p} \beta_{1i} \Delta LHDI_{t-i} + \sum_{i=0}^{p_{1}} \beta_{2i} \Delta EDUGDP_{t-i} + \sum_{i=0}^{p_{2}} \beta_{3i} \Delta HEXGDP_{t-i} + \sum_{i=0}^{p_{3}} \beta_{4i} \Delta LWER_{t-i} + \delta_{5}LHDI_{t-1} + \delta_{6}EDUGDP_{t-1} + \delta_{7}HEXGDP_{t-1} + \delta_{8}LWRE_{t-1} + \varepsilon_{t}$$
 [3.2]

Where  $\Delta$  indicates the first difference operator, p,  $p_1$ ,  $p_2$ , and  $p_3$  are the optimal lag length.  $\varepsilon_t$  is random error term,  $\beta_0$  is constant,  $\beta_{1i} - \beta_{4i}$  are the short –run coefficients, and  $\delta_5 - \delta_8$  are the long – run coefficient. In terms of unrestricted error correction model (ECM) given by equation [3.2], the joint null hypothesis to be tested, which implies the absence of a long term relationship between LHDI and the explanatory variables, is Null hypothesis  $H_0$ :  $\delta_5 = \delta_6 = \delta_7 = \delta_8 = 0$  vs Alternative hypothesis  $H_1$ :  $\delta_5 \neq \delta_6 \neq \delta_7 \neq \delta_8 \neq 0$ . The F test is done by comparing the F – test statistic with the critical values proposed by Pesaran, et. al., (2001).

Pesaran *et al.* (2001) formulated two sets of alternative critical values at each level of significance. One set that represented the lower bound critical value assuming that all regressors were I(0) and other sets that represented the upper bound critical value assuming that they were I(1). If the calculated F- statistic of the ARDL model was greater than the upper bound critical value(UBC), (F>F<sub>UBC</sub>), the null hypothesis was rejected, it can be concluded that the variables were cointegrated or had a long – run long-run relationship among the variables. On the other hand, if the calculated F- statistic of ARDL model was less than the lower bound critical value (LBC), (F<F<sub>LBC</sub>), the null hypothesis cannot be rejected. It can be noted that the variables were not cointegrated or had no long-run relationship among the variables. As well, if the calculated F- statistic of the ARDL model was situated between the upper and lower bounds critical values, (F<sub>LBC</sub><F<F<sub>UBC</sub>) it cannot come to conclusion (inconclusive) of the cointegration.

If the cointegration is confirmed among the variables, next, the error correction model can be estimated. The error correction model of the study can be written as in equation [3.3]:

$$\Delta LHDI_{t} = \beta_{0} + \sum_{i=1}^{p} \beta_{1i} \Delta LHDI_{t-i} + \sum_{i=0}^{p_{1}} \beta_{2i} \Delta EDUGDP_{t-i} + \sum_{i=0}^{p_{2}} \beta_{3i} \Delta HEXGDP_{t-i} + \sum_{i=0}^{p_{3}} \beta_{4i} \Delta LWER_{t-i} + \lambda ECT_{t-1} + \varepsilon_{t}$$
 [3.3]

Where,  $\lambda$  represents the coefficient of error correction term,  $ECT_{t-1}$  is the error correction term. In the error correction model, it was expected that the coefficient of error correction term should be negative, less than one and significant in order to have long run equilibrium.

# Diagnostic test

The robustness of the results were examined by using the following diagnostic tests: serial correlation LM test, Heteroskedasticity ARCH test, and stability test of CUSUM and CUSUMSQ plots.

# Granger's causality test

Granger causality from one variable to another variable means that the conditional forecast for the latter can be significantly improved by adding lagged variables of the former to the information set. Causality is defined as  $X_t$  is said not to Granger cause  $Y_t$  if

$$E(Y_{t+h}|\ J_t, X_t) = E(Y_{t+h}|\ J_t)$$
[3.4]

Pairwise Granger causality test (F- test) and Granger causality under VAR framework were performed to investigate the causal relationship. Granger (1988) proposed a test for long-run causality within the context of the error correction representation of a cointegrated system of variables. The presence and the direction of Granger causality, in the long run, can be assessed by testing the null hypothesis that the error correction coefficients is zero. Long – term Granger causality result was given by the coefficient of ECT.

#### **Results and Discussion**

This study uses various econometric techniques such as exploratory data analysis, unit root test, cointegration analysis and Granger causality to achieve the objective of this study.

# **Exploratory Data Analysis**

Exploratory data analysis (EDA) and non-parametric techniques (graphical displays; line graphs, kernel density estimate, confidence ellipse,) are used to find novel and useful information that might otherwise remain unknown. These techniques may uncover the underlying relationship between the variables. Fig.1 confirms that there is a positive relationship between workers' remittances and human capital index in Sri Lanka at 95% of confidence level.

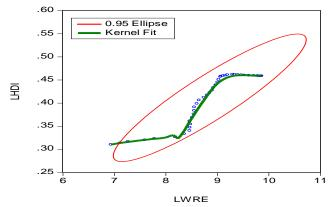


Fig.1: Association between WRE and HCI

## Unit root test

Unit root test results (Table 1) show that human capital index (LHDI) in level is non – stationary and stationary at  $1^{st}$  difference, I(1). Other variables, EDUGDP, HEXGDP and LWRE are stationary at level, I(0). Therefore, the results of unit root tests show that the variables in the study are in mixed order, I(0) and I(1).

Table 1. Augmented Dickey – Fuller Test and Phillips – Perron Unit root Test results

	Augmented Dickey –		Phillips – Perron Test		orde
Variable	Fu	ıller Test			
	Level	1st Difference	Level	1st Difference	
LHDI <sub>t</sub>	-0.311	-5.355	-0.415	-5.346	I(1)
	(0.914)	(0.000)	(0.897)	(0.000)	
$EDUGDP_t$					
	-4.199	-18.916	-4.934	-19.558	I(0)
$HEXGDP_t$	(0.002)	(0.000)	(0.000)	(0.000)	
$LWRE_t$	-3.044	-2.657	-2.914	-5.546	I(0)
•	(0.041)	(0.0093)	(0.052)	(0.000)	
	-5.262	-8.936	-3.936	-3.937	I(0)
	(0.000)	(0.000)	(0.000)	(0.004)	

Note: P - vales are in parenthesis

In addition to the unit root test results, sample observations are (43) which are less than 50 observations. Therefore, the conventional cointegration techniques are no suitable for testing the long – run relationship between the variables. Therefore, this study employs the Autoregressive Distributed Lag (ARDL) bounds technique to examine the long – run relationship between workers' remittances and human capital formation in Sri Lanka.

#### **Optimal Lag Selection and ARDL Model**

This study uses the Akaike Information Criterion (AIC) to select a suitable optimum lag model to investigate the relationship between workers' remittances and human capital formation in Sri Lanka. Fig.2 shows the AIC model selection criterion from Eviews in graph. According to Fig.2, ARDL (2, 4, 5, 2) model has an optimum lag value compared to other models (see Fig.2). Therefore, the ARDL (2, 4, 5, 2) is selected to achieve the objective of the study.

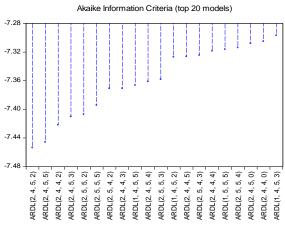


Fig. 2: Model selection criteria, Eviews

# **Cointegration test**

Table 2 indicates the results of the long-run relationship between workers' remittances and human capital formation. According to Table 2, the estimated F- statistic is 5.45 which is greater than the upper bound critical value (4.35) at 5% significance level. Therefore, the null hypothesis of no long-run relationship between variables is rejected. It indicates that there is a long – run relationship between workers' remittances and human development index in Sri Lanka.

Table 2. ARDL Bounds Test results

Value

Test statistic

1 est statistic	v aruc	
F- Statistic	5.45	
K	3	
Significance	I(0) Bound	I(1) Bound
10%	2.72	3.77
5%	3.23	4.35
2.5%	3.69	4.89
1%	4.29	5.61

Table 3 illustrates the coefficients of the estimated long-run model. Based on these results indicating in Table 3, health expenditure GDP ratio and workers' remittances have a positive relationship with the human capital formation at 1% significance level. On the other hand, education expenditure GDP ratio is insignificant with the human capital formation in Sri Lanka. It may be due to that its share is not adequate enough to influence human capital formation. The education expenditure GDP ratio is not at the optimum level. During the last five years, government expenditure on education was around 9.5% of total expenditures which was less than 2.5% of total GDP on average. This is why university academics in Sri Lanka are demanding education expenditure to GDP should be to be 6%. Our empirical findings also indicate that the education expenditure in Sri Lank should be

increased to uplift the human capital formation. Our findings are consistent with the findings of Irdam, (2012); Nnenna & Stanley, (2017), and Zahari (2017).

Health expenditure is one of the factors framing the human capital formation of a country. Our findings show that health expenditure GDP ratio affects human capital positively and significantly. The estimated coefficient of health expenditure GDP ratio is 1.58. As the p-value is less than 0.05, this variable is statistically significant. If the health expenditure GDP ratio is increased by 1 unit, the human capital formation in Sri Lanka will be increased by 158%. Therefore, our findings confirm that the health expenditure GDP ratio in Sri Lanka has a significant role in human capital formation. It can be justified as our health expenditure GDP ratio is high compared to education GDP ratio (see Fig. 2). Sri Lankan government spends a huge amount of money on health sector development compared to other South Asian countries. During the last five years, the health expenditure was around 11.7% of total government expenditure which is 3% of GDP on average. It seems that health expenditure promotes human capital formation. Therefore, our findings strongly confirmed that the health expenditure in Sri Lanka is a very important factor for uplift human capital formation in the long - term. This finding of the study is consistent with the findings of Razmi, Abbasian, & Mohammadi, (2012).) and Fadilah, Ananda, & Kaluge, (2018). In general, even though both education expenditure and health expenditure are important determinant factors to the human capital formation in worldwide, health expenditure in Sri Lanka is identified as a significant factor to increase the human capital formation compared to the education sector (see Table 3). The percentage of education expenditure to the GDP has been less than the health expenditure to the GDP in recent decades, since 1996. It can be easily compared by using Fig.3.

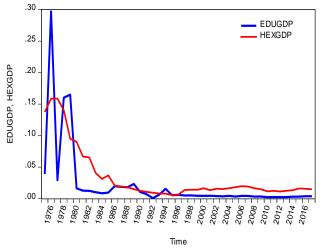


Fig.3: Expenditures on Health and Education sectors % of GDP

Workers' remittances are considered as a key independent variable in this study. This variable has a positive relationship with the human capital formation at 1% significance level (see Table 3). If the workers' remittances are increased by 1%, human capital formation is to be increased by 4.2%. This finding is consistent with the study of Edwards and Ureta (2003); Salas (2014); Ponce et. al., (2008); Hanson & Woodruff (2003); Bansak & Chezum (2009); Bredl, (2011); Koska, et. al., (2013); Kroeger & Anderson, (2014); De & Ratha (2012).

**Table 3.** Long – run relationship between workers' remittances and HDI

	Dependent Variables: <i>LHDI</i> <sub>t</sub>		
Variable	Coefficient	t- statistic	P value
EDUGDP	0.498	0.468	0.644 <sup>ns</sup>
HEXGDP	1.584	2.200	0.039**
LWRE	0.042	12.448	0.000*
C	-1.454	-16.457	0.000*

*Note:* \*p<0.01, \*\*p<0.05, and <sup>ns</sup> not significant

The estimated coefficient of the error correction term (ECT <sub>t-1</sub>) carries the negative sign and statistically significant at 1% level. The negative sign indicates that the response variable (LHDI) moves towards long-run equilibrium time path and it also indicates the stability of the corresponding model. The estimates of adjustment coefficient (ECT <sub>t-1</sub>) is -0.377. It implies that 38 percent of the disequilibrium error is corrected every year (see Table 4).

**Table 4.** Error correction coefficient estimates

Dependent Variables: $\Delta LHDI_t$					
Variable	Coefficient	t- statistic	P value		
ECT <sub>t-1</sub>	-0.377	-3.988	0.000*		

*Note:* \* *p*<0.01

# Diagnostic test for estimated long - run and short run models

To make sure the validity and stability of the selected long – run and short - run models, the following statistical tests: serial correlation LM test, Heteroskedasticity ARCH test, and CUSUM and CUSUMSQ plots were employed. Accordingly, Table 5 shows the validity of estimated long – run and short – run models which confirms by both Breusch-Godfrey Serial Correlation LM Test and Heteroskedasticity ARCH test. Both long – run and short – run models are not suffering from the serial correlation and Heteroskedasticity issues, the probability values of both tests are greater than 5% significance level. As the probability values are greater than 5% significance level, the null hypothesis of no serial correlation and no heteroskedasticity are not rejected (see Table 5).

**Table 5.** Diagnostic Tests results of estimated models

Table 5. Diagnostic Tests results of estimated models					
Model	Test statistic				
	Breusch-Godfrey Serial Correlation		Heteroskedasticity Test: ARCH		
		M Test	ARCII		
	F-statistic	Prob.F(2, 29)	F-statistic	Prob.F(7,21)	
Long – run	1.138	0.3411	0.065	0.799	
	F-statistic	Prob.F(1, 14)	F-statistic	Prob.F(1, 34)	
Short - run	0.033	0.857	0.033	0.857	

Table 6 explains the testing of the normality assumption of residual for the long – run and short – run models. As the p - values of Jarque – Bera test of long – run and short – run models are greater than at 5% significance level, the null hypothesis of normality distribution is not rejected (see Table 6).

Table 6. Normality Tests results of estimated models

	J-B test statistic Chi-square	p-value
Long - run	1.328	0.514
Short – run	1.380	0.566

The plot of Cumulative Sum of Recursive Residuals from the estimated model for long – run and short – run shows that the recursive residual behaviour within the critical bounds at 5% significance level (see Figures from 4 to 7) It indicates that the null hypothesis of parameter coefficient constancy is not rejected. Our findings show that human capital formation function is stable and the estimated parameters are stable over the study period.

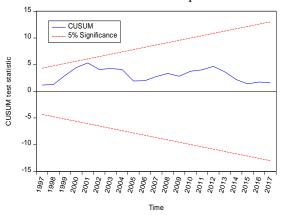


Fig. 4: CUSUM plot for long – run model

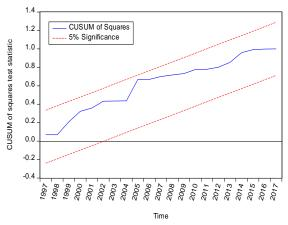


Fig. 5: CSUMSQ plot for long – run model

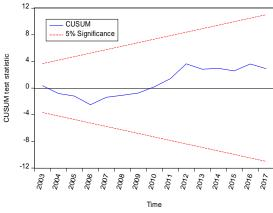


Fig. 6: CUSUM plot for short – run model

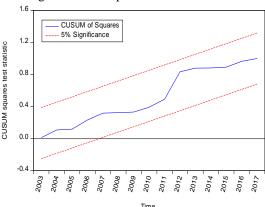


Fig.7: CSUMSQ plot for short – run model

# **Granger causality Analysis**

The results from Pairwise Granger causality (F-test) from single equation is given in Table 7 and Granger causality under VAR framework (Block Exogeneity Wald Tests) is given in Table 8. The result from Pairwise Granger causality (F-test) indicates that the null hypothesis of workers' remittances does not Granger Cause human capital formation is rejected at 5 percent significance level. It indicates that there is evidence of one-way causality running from workers' remittances to human capital formation. As Sri Lanka is a developing country, the one-way direction WRE  $\rightarrow$ HDI is consistent with economic theory.

 Table 7. Pairwise Granger causality test Results

9	•		
Null Hypothesis	Obs	F – Statistic	Prob.
LWRE does not Granger Cause	40	6.76075	0.0033*
DLHDI			
DLHDI does not Granger Cause	40	1.41011	0.2576
LWRE			
*p<0.05			

Results from VAR Granger causality/Block Exogeneity Wald Test in Table 8 shows that LWRE Granger cause LHDI significantly. The p-value given in the Table 8 indicates that the null hypothesis of no causality (workers' remittance does not cause human capital formation) is rejected at 5% significance level. Thus, workers' remittances help to predict the human capital formation series.

Table 8. VAR Granger Causality /Block Exogeneity Wald Test

		•	•
	Dependent Va	riable: DLHDI	
Excluded	Chi-sq.	df	Prob.
EDUGDP	74.05242	2	0.0000

HEXGDP	0.502827	2	0.7777
LWRE	11.78223	2	0.0028*
All	252.0520	6	0.0000
*p<0.01			

# Long-run causality test

Long – run causality results are exhibited by error correction term coefficient estimate in Table 4 shows the workers' remittances granger cause human capital formation in Sri Lanka in long – run. Therefore, we can conclude that workers' remittances Granger cause human capital formation in the short- run as well as in the long - run.

# **Conclusion and Policy Recommendation**

The study has examined the relationship between workers'remittances and human capital formation in Sri Lanka using annual time series data for the period of 1975 to 2017. The unit root test (ADF and PP) indicate that HDI is a non – stationary, I(1) and EDUGDP, HEXGDP and WRE are stationary at the level I(0). The ARDL bounds test shows that workers'remittances and human capital formation have a long-run equilibrium relationship between them and the workers'remittances are positively promoting the human capital formation in Sri Lanka. The coefficient of ECT<sub>t-1</sub> is significant and has a negative sign. This implies that the response variable of human capital formation moves towards long-run equilibrium. The diagnostic tests show that the results are robust. Further, the Granger causality test analysis also exposes that the workers'remittances Granger cause to human capital formation in Sri Lanka.

This study finds one-way causality from workers'remittances to human capital formation in Sri Lanka both short – run and long – run period. This implies that the policymakers should promote workers'remittances, as well as human capital formation, so that both two way Granger causality can occur. Our study shows that education is not a significant variable to determine the human capital formation in Sri Lanka. Thus, the Government needs to allocate more money on education sector show that human capital formation can be improved. Health expenditure significantly influences on human capital formation. However, the government should allocate their expenditure in optimum way for education sector as well as health sector.

To our knowledge, this study is one of the first paper to discuss the impact of workers'remittances on human capital formation in Sri Lanka. Our study is limited to 43 sample observations. Future studies could collect more sample observation and study the impact of workers'remittances on human capital formation in Sri Lanka in depth.

# **Acknowledgment:**

We would like to express gratitude to the postgraduate institute of Humanities and Social Science of the University of Peradeniya for giving the approval to publish this research article to fulfil the degree of Doctor of Philosophy in the field of Economics.

#### Reference

- Acharya, C. P., & Leon-Gonzalez, R. (2014). How do migration and remittances affect human capital investment? The effects of relaxing information and liquidity constraints. *Journal of Development Studies*, 50(3), 444-460
- Acosta, P., Fajnzylber, P., & Lopez, J. H. (2007). The impact of remittances on poverty and human capital: evidence from Latin American household surveys. *World Bank Publications*, (Vol. 4247).
- Adenutsi, D E. (2009). Long-run macroeconomic impact of international migrant remittances on human development in low-income countries: A panel analysis of sub-Saharan Africa. Journal of International Economic Studies, 24(3) 113-132.
- Akanbi, O. A. (2017). Impact of migration on economic growth and human development: Case of Sub-Saharan African countries. *International Journal of Social Economics*, 44(5), 683-695.

- Aliaga, A. O. (2001). Human capital, HRD and the knowledge organization. Aliaga AO (Eds.).
- Azam, M., & Raza, S. A. (2016). Do workers' remittances boost human capital development? *Pakistan Development Review*, 55(2), 123-150.
- Azizi, S. (2017). The Impacts of Remittances on Human Capital and Labour Supply in Developing Countries.

  Mimeo.
- Bansak, C., & Chezum, B. (2009). How do remittances affect human capital formation of school-age boys and girls? *American Economic Review*, 99(2), 145-48.
- Batu, M. (2015). International Worker Remittances and Human Capital Formation Across Countries. Department of Economics and Finance, University of Guelph, Guelph, Ontario, N1G 2W1, Canada.
- Becker, G. S. (1962). Investment in human capital: A theoretical analysis. *Journal of political economy*, 70(5, Part 2), 9-49.
- Becker, G. S. (2007). Health as human capital: synthesis and extensions. *Oxford Economic Papers*, 59(3), 379-410
- Beine, M., Docquier, F., & Rapoport, H. (2008). Brain drain and human capital formation in developing countries: winners and losers. *The Economic Journal*, *118*(528), 631-652.
- Bredl, S. (2011). Migration, remittances and educational outcomes: The case of Haiti. *International Journal of Educational Development*, *31*(2), 162-168.
- De, P. K., & Ratha, D. (2012). Impact of remittances on household income, asset and human capital: Evidence from Sri Lanka. Journal of *Migration and Development*, 1(1), 163-179.
- Denison, E. F. (1962). Sources of economic growth in the United States and the alternatives before us.
- Edwards, A. C., & Ureta, M. (2003). International migration, remittances, and schooling: evidence from El Salvador. *Journal of development economics*, 72(2), 429-461.
- Fadilah, A., Ananda, C. F., & Kaluge, D. (2018). A Panel Approach: How Does Government Expenditure Influence Human Development Index? *Jurnal Ekonomi dan Studi Pembangunan*, 10(4).
- Garcia-Fuentes, P. A., & Kennedy, P. L. (2009). Remittances and economic growth in Latin America and the Caribbean: The Impact of the human capital development. *Journal of Research in Agricultural and Applied Economics* (No. 1369-2016-108616).
- Granger, C.W.J. (1988). Some Recent Developments in the Concept of Causality, Journal of *Econometrics*, 39, 199-211
- Gupta, S., Pattillo, C. A., & Wagh, S. (2009). Effect of remittances on poverty and financial development in Sub-Saharan Africa. *World development*, 37(1), 104-115.
- Hanson, G. H., & Woodruff, C. (2003). Emigration and educational attainment in Mexico. Mimeo. University of California at San Diego.
- Harris, R., & Sollis, R. (2003). Applied time series modelling and forecasting.
- Hassan, M. U., Mehmood, H., & Hassan, M. S. (2013). Consequences of worker's remittances on human capital: an in-depth investigation for a case of Pakistan. *Middle-East Journal of Scientific Research*, 14(3), 443-452.
- Huay, C. S., & Bani, Y. (2018). Remittances, poverty and human capital: evidence from developing countries. *International Journal of Social Economics*, 45(8), 1227-1235.
- Husz, M. (1998). Human capital, endogenous growth, and government policy (Vol. 2274). Peter Lang Pub Inc.
- Irdam, D. (2012). The impact of remittances on human development: A quantitative analysis and policy implications. *Sociology*, 5(1), 74-95.
- Kohli, T. (2013). Impact of migrant remittances on fertility and education in the source community: empirical evidence from India (Doctoral dissertation, Rutgers University-Graduate School-Newark).
- Koska, O. A., Saygin, P. Ö., Çağatay, S., & Artal-Tur, A. (2013). International migration, remittances, and the human capital formation of Egyptian children. *International Review of Economics & Finance*, 28, 38-50.
- Kroeger, A., & Anderson, K. H. (2014). Remittances and the human capital of children: New evidence from Kyrgyzstan during revolution and financial crisis, 2005–2009. *Journal of Comparative Economics*, 42(3), 770-785.
- Lucas, R. E., & Stark, O. (1985). Motivations to remit: Evidence from Botswana. *Journal of political Economy*, 93(5), 901-918.

- Ngoma, A. L., & Ismail, N. W. (2013). Do migrant remittances promote human capital formation? Evidence from 89 developing countries. *Journal of Migration and Development*, 2(1), 106-116.
- Nnenna, O. C & Stanley, O.K (2017). Effect of Government Expenditure on Human Capital Development in Nigeria. *International Journal of Banking and Finance Research*.
- Özden, Ç., & Schiff, M. (2007). *International migration, economic development and policy*. Washington, DC: World Bank and Palgrave Macmillan.
- Parinduri, R. A., & Thangavelu, S. M. (2011). Impact of remittances on human capital development of children in Indonesian household. *Preliminary Draft*.
- Pesaran, M. H., Shin, Y., & Smith, R. J. (2001). Bounds testing approaches to the analysis of level relationships. *Journal of applied econometrics*, 16(3), 289-326.
- Ponce, J., Olivé, I., & Onofa, M. (2008). The impact of remittances on human development outcomes in Ecuador. *Documento de trabajo*, 6, 305.
- Razmi, M. J., Abbasian, E., & Mohammadi, S. (2012). Investigating the effect of government health expenditure on HDI in Iran. *Journal of Knowledge Management, Economics and Information Technology*, 2(5), 1-8.
- Salas, V. B. (2014). International remittances and human capital formation. *Journal of World development*, 59, 224-237.
- Schultz, T. W. (1962). Reflections on investment in man. Journal of political economy, 70(5, Part 2), 1-8.
- UNDP (2009). Human Deployment Report, Retrieved from: <a href="http://ht
- World Bank. (2015). Migration and Development Brief, Retrieved from: <a href="https://openknowledge.worldbank.org/bitstream/handle/10986/10907/586270BRI0Migr10BOX353808B01">https://openknowledge.worldbank.org/bitstream/handle/10986/10907/586270BRI0Migr10BOX353808B01</a> PUBLIC1.pdf;sequence=1.
- World Bank. (2017). Migration and Remittances: Recent Developments and Outlook. Retrieved from: <a href="https://openknowledge.worldbank.org/handle/10986/28444">https://openknowledge.worldbank.org/handle/10986/28444</a>.
- Yang, D. (2006). Why do migrants return to poor countries? Evidence from Philippine migrants' responses to exchange rate shocks. *The Review of Economics and Statistics*, 88(4), 715-735.
- Zahari S. (2017). The Effect of Government Expenditures in Education and Health against Human Development Index in Jambi Province. *The International Journal of Social Sciences and Humanities Invention*, 4(8), 3823-3829.
- Ziesemer, T. H. (2009). Worker remittances and growth: The physical and human capital channels. *Jahrbuecher fuer Nationaloekonomie und Statistik*, 229(6), 743-773.